Characteristics: pages 1/10 to 1/13 References: pages 1/14 to 1/53 Dimensions: pages 1/54 to 1/61 Harmony style 4

Pushbuttons, switches and pilot lights, with chromium plated metal bezel

Genera

Description

The Ø 22, style 4 range of control and signalling units comprises :

Complete units XB4-B



Pushbuttons



Pilot lights

Sub-assemblies for user assembly ZB4-B

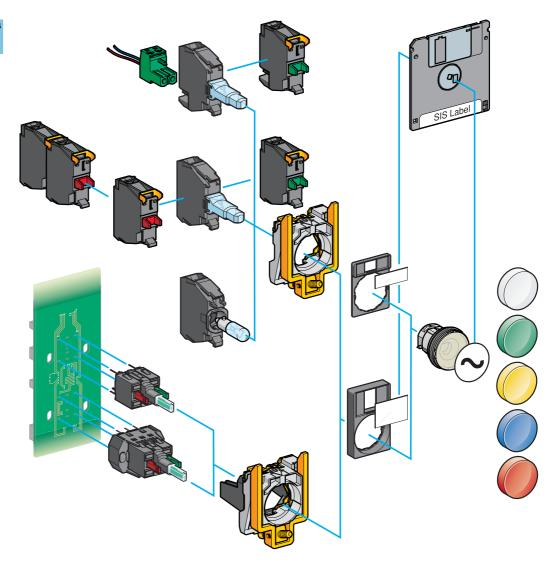


Pushbuttons: Head and body sub-assemblie



Pilot lights:

Component parts and accessories ZB



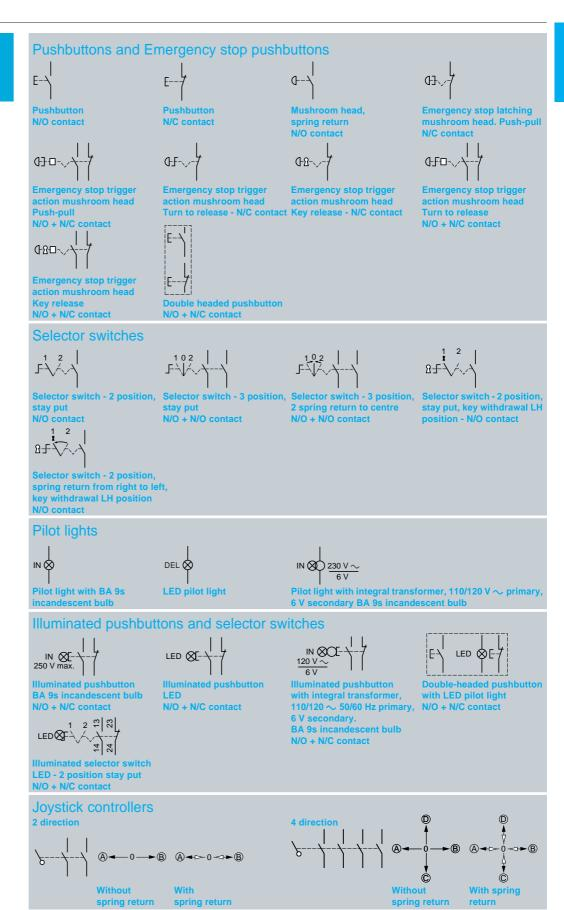
Harmony style 4

Pushbuttons, switches and pilot lights, with chromium plated metal bezel

Characteristics: pages 1/10 to 1/13 References: pages 1/14 to 1/53 Dimensions: pages 1/54 to 1/61

General (continued)

Schematic library



pages 1/10 to 1/13 References : pages 1/14 to 1/53 Dimensions : pages 1/54 to 1/61

Characteristics:

Harmony style 4

Pushbuttons, switches and pilot lights, with chromium plated metal bezel Complete units, XB4-B

General

Complete units ready for mounting

Contact functions

Pushbuttons, spring return









Flush push
XB4-BA•1/BA42
see page 1/14

XB4-BA3311 see page 1/14











Booted flush push XB4-BPe1/BP42 see page 1/14

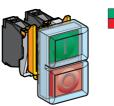
Projecting push XB4-BL42 see page 1/14

Mushroom head XB4-BC21 see page 1/14

Double-headed pushbuttons, spring return







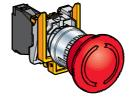
Flush push + projecting push

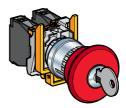
XB4-BL845 see page 1/14

Booted flush push + projecting push XB4-BL945 see page 1/14

Ø 40 Emergency stop and mushroom head pushbuttons without/with trigger action







Push-pull XB4-BT42/BT845 see page 1/15

Turn to release XB4-BS542/BS8445 see page 1/15

Key release XB4-BS142/BS9445 see page 1/15

Selector switches and key switches







Standard black handle
XB4-BD

Long black handle XB4-BJ see page 1/15

Key switches
XB4-BG
see page 1/15

Harmony style 4

Pushbuttons, switches and pilot lights, with chromium plated metal bezel Complete units, XB4-B

Characteristics: pages 1/10 to 1/13 References: pages 1/14 to 1/53 Dimensions: pages 1/54 to 1/61

General (continued)

Complete units ready for mounting

Signalling functions

Pilot lights













With integral LED

XB4-BVB/BVG/BVM see page 1/16

For BA 9s bulb Direct supply XB4-BV6 see page 1/17

Via integral transformer XB4-BV3/BV4

Combined contact and signalling functions

Illuminated pushbuttons, spring return, flush push











With integral LED

XB4-BW3•B5/BW3•G5/BW3•M5
see page 1/18

For BA 9s bulb Direct supply XB4-BW3•65 see page 1/18

Via integral transformer XB4-BW3•35/BW3•45 see page 1/19

Double-headed pushbuttons, spring return, with pilot light



With integral LED XB4-BW84e5

Illuminated selector switches, standard handle



With integral LED

XB4-BK12eB5/BK12eG5/BK12eM5
see page 1/19

Characteristics: pages 1/10 to 1/13 References pages 1/14 to 1/53 Dimensions : pages 1/54 to 1/61 Harmony style 4

Pushbuttons, switches and pilot lights, with chromium plated metal bezel Sub-assemblies, ZB4-B

General

Non illuminated units for user assembly

Pushbuttons, spring return, without marking

Contact functions

Body sub-assemblies



Screw clamp terminals



Plug-in connector ZB4-BZ10•4/BZ1414 see page 1/20

Head sub-assemblies











Flush push without cap

ZB4-BA0

Flush push with set of 6 colour caps Flush push ZB4-BA

Flush push for insertion of legend

ZB4-BA

8















Projecting push

ZB4-BL

Recessed push

Booted flush push

ZB4-BP•

Booted flush push for insertion of legend

ZB4-BPe8

Pushbuttons, spring return, with marking

"Push-push to release" pushbuttons

Double-headed pushbuttons, spring return







Flush push



Projecting push see page 1/22



Flush push



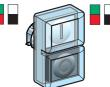


Projecting push









Flush pushes (IP 40/IP 66) Without/with markings

Without/with markings

Flush push + projecting push (IP 40/IP 66)

Harmony style 4

Pushbuttons, switches and pilot lights, with chromium plated metal bezel Sub-assemblies, ZB4-B

pages 1/14 à 1/53 General (continued) Dimensions pages 1/54 à 1/61

Non illuminated units for user assembly

Characteristics:

spring return

pages 1/10 à 1/13 References

Mushroom head pushbuttons,

Body sub-assemblies

Contact functions

Screw clamp terminals

Mushroom head pushbutons, latching with or without trigger action



Plug-in connector 4-BZ10•4/BZ1414 e page 1/20

Selector switches and key switches

Toggle switches

Head sub-assemblies



Spring return



Push-pull

Ø 40

Ø 30 Ø 40 Ø 60

Ø 60

Ø 30 Ø 40 Ø 60

Turn to release 4 ZB4-BS4e/BS5e/BS6e



ZB4-BT84 ZB4-BTe/BXe

Key release BS7e/BS1e/BS2e



Std. black handle (1)

Long blk. handle (1)



Knurled blk. knob (1)

Key switches (2)









(2) Key withdrawal positions for key

switches

positions





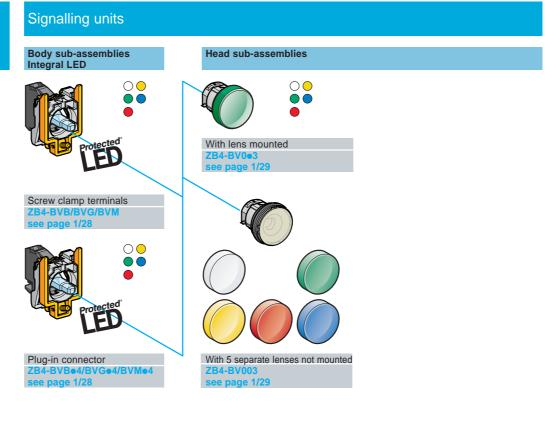
2 positions

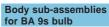
Characteristics:
pages 1/10 to 1/13
References:
pages 1/14 to 1/53
Dimensions:
pages 1/54 to 1/61

Harmony style 4 Pushbuttons, switches and pilot lights, with chromium plated metal bezel Sub-assemblies, ZB4-B

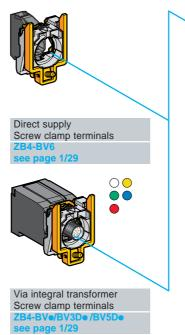
General (continued)

Pilot lights for user assembly











With lens mounted ZB4-BV0e

Harmony style 4

Pushbuttons, switches and pilot lights, with chromium plated metal bezel Sub-assemblies, ZB4-B

Characteristics: pages 1/10 to 1/13 References: pages 1/14 to 1/53 Dimensions: pages 1/54 to 1/61

General (continued)

Illuminated pushbuttons and selector switches for user assembly

Illuminated pushbuttons, spring return

Double headed pushbuttons, spring return, with pilot light

Combined contact and signalling functions

Body sub-assemblies Integral LED



Screw clamp terminals pages 1/30 et 3



Plug-in connector

Head sub-assemblies



Flush push

ZB4-BW3•3









Flush push with illuminated ring





Projecting push flush push







Flush pushes Without/with markings Flush push + projecting push Without/with markings











Flush or projecting "push-push to release"

Selector switches with standard handle

Illuminated pushbuttons, spring return

Illuminated "push-push to release" pushbuttons and illuminated selector switches

with standard handle

Body sub-assemblies For BA 9s bulb



Screw clamp terminals



Via integral transformer Screw clamp terminals

Head sub-assemblies





Flush push





Projecting push